Medium power transistor (–80V, –0.7A) 2SB1189 / 2SB1238

Features

- 1) High breakdown voltage, BVcEo=-80V, and high current, Ic=-0.7A.
- 2) Complements the 2SD1767 / 2SD1859.

● Absolute maximum ratings (Ta=25°C)

Parameter		Symbol	Limits	Unit	
Collector-base voltage		Vсво	-80	V	
Collector-emitter voltage		Vceo	-80	V	
Emitter-base voltage		VEBO	-5	V	
Collector current		lc	-0.7	А	
Collector power dissipation	2SB1189		0.5		
		Pc	2	W *1	
	2SB1238		1	*2	
Junction temperature		Tj	150	°C	
Storage temperature		Tstg	-55 to +150	°C	

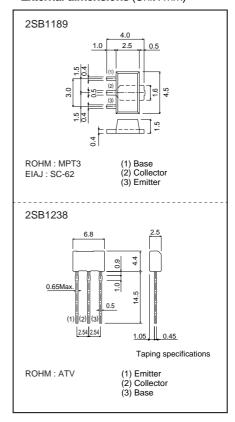
^{*1} When mounted on a 40×40×0.7 mm ceramic board.

●Packaging specifications and hFE

Туре	2SB1189	2SB1238
Package	MPT3	ATV
hfE	QR	QR
Marking	BD*	-
Code	T100	TV2
Basic ordering unit (pieces)	1000	2500

^{*}Denotes hre

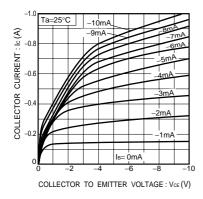
●External dimensions (Unit: mm)

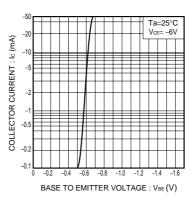


●Electrical characteristics (Ta=25°C)

Parameter	Symbol	Min.	Тур.	Max.	Unit	Conditions
Collector-base breakdown voltage	ВУсво	-80	-	-	V	Ic=-50μA
Collector-emitter breakdown voltage	BVceo	-80	-	-	V	Ic=-2mA
Emitter-base breakdown voltage	BVEBO	-5	-	-	V	I==-50μA
Collector cutoff current	Ісво	-	-	-0.5	μΑ	Vcb=-50V
Emitter cutoff current	Ієво	-	-	-0.5	μΑ	V _{EB} =-4V
Collector-emitter saturation voltage	VCE(sat)	-	-0.2	-0.4	V	Ic/I _B =-500mA/-50mA
DC current transfer ratio	hfe	120	-	390	-	Vce/lc=-3V/-0.1A
Transition frequency	f⊤	-	100	-	MHz	VcE=-10V, IE=50mA, f=100MHz
Output capacitance	Cob	-	14	20	pF	Vcb=-10V, Ie=0A, f=1MHz

•Electrical characteristics curves





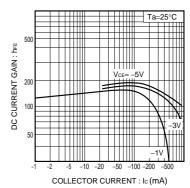
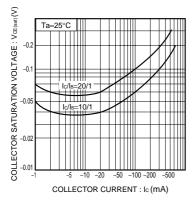
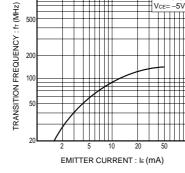


Fig.1 Ground emitter output characteristics Fig.2 Ground emitter propagation characteristics

Fig.3 DC current gain vs. collector current





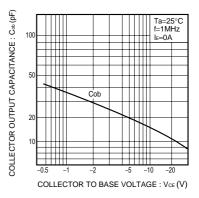


Fig.4 Collector-emitter saturation voltage vs.collector current

Fig.5 Gain bandwidth product vs. emitter current

Fig.6 Collector output capacitance vs. collector-base voltage

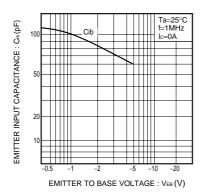


Fig.7 Emitter input capacitance vs. emitter-base voltage

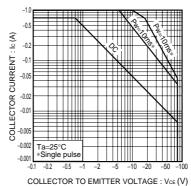


Fig.8 Safe operating area (2SB1189)

Notes

- No technical content pages of this document may be reproduced in any form or transmitted by any
 means without prior permission of ROHM CO.,LTD.
- The contents described herein are subject to change without notice. The specifications for the
 product described in this document are for reference only. Upon actual use, therefore, please request
 that specifications to be separately delivered.
- Application circuit diagrams and circuit constants contained herein are shown as examples of standard use and operation. Please pay careful attention to the peripheral conditions when designing circuits and deciding upon circuit constants in the set.
- Any data, including, but not limited to application circuit diagrams information, described herein are intended only as illustrations of such devices and not as the specifications for such devices. ROHM CO.,LTD. disclaims any warranty that any use of such devices shall be free from infringement of any third party's intellectual property rights or other proprietary rights, and further, assumes no liability of whatsoever nature in the event of any such infringement, or arising from or connected with or related to the use of such devices.
- Upon the sale of any such devices, other than for buyer's right to use such devices itself, resell or
 otherwise dispose of the same, no express or implied right or license to practice or commercially
 exploit any intellectual property rights or other proprietary rights owned or controlled by
- ROHM CO., LTD. is granted to any such buyer.
- Products listed in this document are no antiradiation design.

The products listed in this document are designed to be used with ordinary electronic equipment or devices (such as audio visual equipment, office-automation equipment, communications devices, electrical appliances and electronic toys).

Should you intend to use these products with equipment or devices which require an extremely high level of reliability and the malfunction of with would directly endanger human life (such as medical instruments, transportation equipment, aerospace machinery, nuclear-reactor controllers, fuel controllers and other safety devices), please be sure to consult with our sales representative in advance.

About Export Control Order in Japan

Products described herein are the objects of controlled goods in Annex 1 (Item 16) of Export Trade Control Order in Japan.

In case of export from Japan, please confirm if it applies to "objective" criteria or an "informed" (by MITI clause) on the basis of "catch all controls for Non-Proliferation of Weapons of Mass Destruction.

